

Control pressure switch MDR - P



... for the mass production, perfect for industrial customers!

- Compact pressure switch compact and therefore easy to install
- Factory fixed pressure settings (by customer's requirements)
- High repeatability
- Customer-specific configuration
- 1 SPDT
- Acc. to EN 60947
- Degree of Protection IP 65
- Flange = brass

Primarily for mass production, perfect for industrial customers!

The CONDOR MDR-P control pressure switch can be universally used. Due to compact design, standardized electrical plug-and-socket connection and high IP protection, this switch is a suitable application for mass productions.

The MDR-P is provided with change-over contacts (SPDT) and is suitable for

monitoring and controlling the pressure of liquids or gaseous media. The cutin and cut-out pressure settings are set at our factory according the customer's requirements.

Technical data MDR P acc. to EN 60947					
Rated operating current I _e AC 1 $U_e=240 V (1~)$	10 A				
Rated operating current I _e AC 15 $U_e=240 V (1\sim)$	4 A				
Rated operating current I _e DC 13 $U_e=240 V (1\sim)$	0,1 A				
Permissible motor rating 1~ 230 V	0,55 kW				
Mechanical life (AC 15) Cycles	> 1 x 10 ⁶				
Mechanical life Cycles	> 1 x 10 ⁶				
Max. electrical cycles Cycles/h	600				
Max. mechanical cycles Cycles/h	600				
Bursting strength Pz	> 60 bar				

Technical data MDR P acc. to EN 60947				
Vibration resistance:	4 g (bei 10 bis 1000 Hz)			
Temperature range:	- 25 C°** bis + 70 C°			
Protection acc. to EN 60529	IP 65			

** lower temperatures on request

Media resistance MDR-P

A detailed overview of diaphragm media resistance for all pressure switches can be found on page 22. Please read the information carefully.

MDR-P

Because the MDR-P was essentially conceived for our product line by the customer, there should be no need to adjust the pressure settings after manufacture. For the pressure switch to be configured in the CONDOR-factory, the start-up and shutdown pressures are required.

The switching points can be established in two ways, according to the following diagram:

1. Calculation of the possible shutdown pressure with a stated start-up pressure (blue line)

For example, with a start-up pressure of 8 bar, a horizontal line will be plotted in the pressure diagram at the level of the start-up pressure.

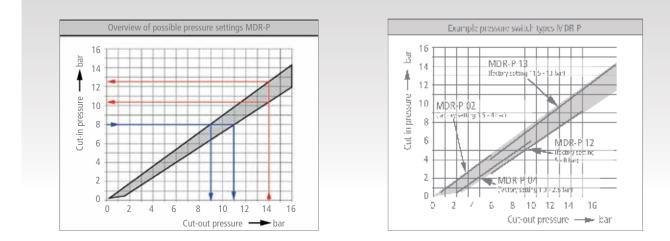
All shutdown pressures in the diagram located on this line, which can be calculated with a vertical line on the coordinates axis, can then be configured. In this case you can select shutdown pressures between 9 and 11 bar.

2. Calculation of the possible start-up pressure with a stated shutdown pressure (red line)

For example, with a shutdown pressure of 14 bar, a vertical line will be plotted in the pressure diagram at the level of the shutdown pressure.

All start-up pressures in the diagram located on this line, which can be calculated with a horizontal line on the coordinates axis, can then be configured.

In this case you can select start-up pressures between 10.4 and 12.5 bar.



Type Overview MDR-P with brass flange

Pressure Switch with NBR diaphragm, 1 SPST, 10-piece packing unit Pressure connection: G 1/4" outer thread brass, connection configuration according to DIN

Order reference	Adjustable cut-in pressure (bar)	Pressure difference (bar)*	Adjustable cut-out pressure (bar)	Factory setting (bar)	Weight in g pro 10 Stück	Article number
MDR-P 23	0,24,5	0,3 0,5	0,55	3,5 - 4,0	1050	270027
MDR-P 24	0,56	1,5 2,5	28,5	1,3 - 2,8	1050	270034
MDR-P 12	2,59,2	2,5 3,8	513	5,0 - 8,0	1050	270041
MDR-P 13	414,2	1,0 1,8	516	11,5 - 13	1050	270058

* lower ...upper end of range

More pressure settings on request.

Sample order:

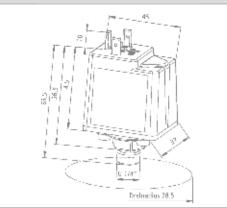
MDR-P

Cut-in pressure setting 1.3 bar Cut-out pressure setting 2.8 bar Plug connector according to DIN or also known as: Article No. 270034

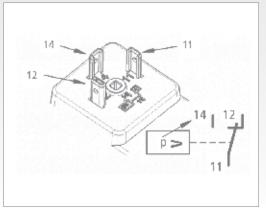
Further diaphragm materials and changers with gold contacts available upon request. An available alternative for a DIN plug connection is a special variation (see next page).

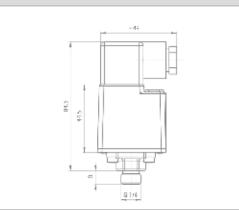


Dimensions / Circuit diagram MDR-P

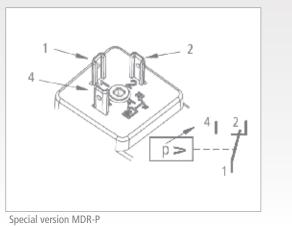


Pressure switch MDR-P





Pressure switch MDR-P



Standard version MDR-P

special version wink-r

Accessories MDR-P

Order reference			Part No.
	Connection		
MDR-P LD	MDR-P cable socket, 10 pieces (DIN EN 175301-803)	220 g	263951



MDR-P cable socket